Query Recommendations for OLAP Discovery-driven Analysis

Arnaud Giacometti, Patrick Marcel, Elsa Negre, Arnaud Soulet

(1)

Université François Rabelais Tours, France Laboratoire d'Informatique Antenne Universitaire de Blois UFR Sciences et Techniques 3 place Jean Jaurès F-41000 Blois, FRANCE e-mail: arnaud.giacometti@univ-tours.fr phone number: (+33)2.54.55.21.14 fax number: (+33)2.54.55.21.41

(2)

Université François Rabelais Tours, France Laboratoire d'Informatique Antenne Universitaire de Blois UFR Sciences et Techniques 3 place Jean Jaurès F-41000 Blois, FRANCE e-mail: patrick.marcel@univ-tours.fr phone number: (+33)2.54.55.21.55 fax number: (+33)2.54.55.21.41

(3)

Université François Rabelais Tours, France Laboratoire d'Informatique Antenne Universitaire de Blois UFR Sciences et Techniques 3 place Jean Jaurès F-41000 Blois, FRANCE e-mail: elsa.negre@univ-tours.fr phone number: (+33)2.54.55.21.48 fax number: (+33)2.54.55.21.41

(4)

Université François Rabelais Tours, France Laboratoire d'Informatique Antenne Universitaire de Blois UFR Sciences et Techniques 3 place Jean Jaurès F-41000 Blois, FRANCE e-mail: arnaud.soulet@univ-tours.fr phone number: (+33)2.54.55.21.67 fax number: (+33)2.54.55.21.41

Query Recommendations for OLAP Discovery-driven Analysis

ABSTRACT

Recommending database queries is an emerging and promising field of investigation. This is of particular interest in the domain of OLAP systems where the user is left with the tedious process of navigating large datacubes.

In this paper we present a framework for a recommender system for OLAP users that leverages former users' investigations to enhance discovery-driven analysis. The main idea is to recommend to the user the discoveries detected in those former sessions that investigated the same unexpected data as the current session. This is done by (1) analysing the query log to discover pairs of cells at various levels of detail for which the measure values differ significantly, and (2) analysing a current query to detect if a particular pair of cells for which the measure values differ significantly can be related to what is discovered in the log.

This framework is implemented into a system that uses the open source Mondrian server to recommends MDX queries. Preliminary experiments were conducted to assess the quality of the recommendations in term of precision and recall, as well as the efficiency of their on-line computation.

KEYWORDS

OLAP, discovery-driven analysis, query recommendation, collaborative filtering, MDX queries

2

INTRODUCTION

One of the goals of recommender systems is to help users navigating large amounts of data. Existing recommender systems are usually categorized into content-based methods and collaborative filtering methods (Adomavicius et al., 2005). Content-based methods recommend to the user items similar to the ones that interested him in the past, whereas collaborative filtering methods recommend to the user items that interested similar users.

Applying recommendation technology to database, especially for recommending queries, is an emerging and promising topic (Khoussainova et al., 2009; Chatzopoulou et al., 2009, Stefanidis et al., 2009). It is of particular relevance to the domain of multidimensional databases, where OLAP analysis is inherently tedious since the user has to navigate large datacubes to find valuable information, often having no idea on what her forthcoming queries should be. This is often the case in discovery-driven analysis (Sarawagi et al., 1998) where the user investigates a particular surprising drop or increase in the data.

In our earlier works (Giacometti et al., 2008; Giacometti et al., 2009a) we proposed to adapt techniques stemming from collaborative filtering to recommend OLAP queries to the user. The basic idea is to compute a similarity between the current user's sequence of queries (a session) and the former sequences of queries logged by the server. In these works, similarity between sessions is only based on the query text, irrespective of the query results. In this present article, to take into consideration what the users were looking for, we leverage query results to compute recommendations. Our approach is inspired by what is done in web search and e-commerce applications (e.g., Parikh et al. (2008)) where inferred properties of former sessions are used to support the current session.

The present work improves on (Giacometti et al., 2009b), where we proposed a framework tailored for recommending queries in the context of discovery driven analysis of OLAP cubes. The basic idea is to infer, for every former session on the OLAP system, what

the user was investigating. As it is the case in discovery-driven analysis, this has the form of a pair of cells showing a significant unexpected difference in the data. We proposed a framework for detecting in the log of an OLAP server such pairs, arranging them into a specialisation relation, and recording per session the queries at various levels of detail that contain the pairs detected. During subsequent analyses, if a difference is found that was investigated in a former session, then the discoveries of this former session are suggested to the current user.

The goal of the present paper is to demonstrate the validity of this approach for recommending query in the particular context of discovery-driven analysis of OLAP cubes. To this end, we extend the work of (Giacometti et al., 2009b) in the following ways: First the framework has been slightly changed to better take into account sessions investigating the same difference pair. This means that discoveries are no more recorded only for a particular session but can span across sessions. Second, the framework has been implemented and we undertook a few experiments to assess the effectiveness and the efficiency of our approach. Finally, we propose a dedicated architecture for implementing the approach beyond a prototypical setting.

This paper is organized as follows. Next section motivates our approach with a simple yet realistic example. The third section reviews related work. Preliminary definitions on OLAP data model and query model are recalled in the fourth section. The framework of our recommender system is formally presented in the fifth section, and the algorithms are presented in the sixth section. In these sections, the example given in the second section is used as a running example to illustrate the framework. The seventh section introduces our prototypical implementation of the framework, and the eighth section presents some preliminary experiments. Finally, before concluding, we briefly discuss the feasibility of our approach in a real context and propose an architecture thereof.

MOTIVATING EXAMPLE

In this section we illustrate our approach with an artificial yet realistic motivating example that will be used as a running example throughout this paper. This example uses typical discovery-driven analysis sessions of a simple datacube containing sale results of various products in various locations at different times. These sessions are sequences of queries, the result of which are depicted in Figure 1. On the left are three sessions from the log of the OLAP server and on the right is a current session. This current session consists of only one query (q) that asks for the aggregated sales of cheese in 2007 and 2008 in Europe and USA. The current user may wonder where to navigate the cube further. We will now show how the information in the log can be exploited to provide her with some suggestions.




Figure 1: Example of a log and a current session.

Let us first describe the sessions contained in the log of the OLAP server. In what follows, query q_i^j denotes the ith query of the jth session. Session 1 first asked for the sales for various dairy products (cheese, milk, and butter) in France for each semester of 2007 and

2008 (query q_1^1), and then for the sales of cheese and milk in France for each quarter of 2008 and each semester of 2007 (q_2^1).

The second session first asked for the sales of cheese in 2006-2007 (q_1^2) and then the sales of cheese in 2007-2008 (q_2^2) . Next it asked for the sales of cheese for 2007-2008 in France, Italy and Spain (q_3^2) . Then for the sales of cheese for 2007-2008 in two french regions, namely Normandie (q_4^2) , and finally the Loire Valley (q_5^2) .

The third session asked for the sales of goat cheese for 2005-2008 (q_1^3). Then the user rolled up and asked for the sales of cheese for 2005-2008 (q_2^3). Finally, she rolled up again to obtain the sales of all dairy products for 2005-2008 (q_3^3).

By observing these sessions one can notice that each of them is concerned with a general difference that is a drop of the sales of cheese from 2007 to 2008. It appears for instance for query q_2^3 of session 3 and for query q_2^2 of session 2. In the log, there is no difference that can be said to be more general than this one (note for instance that the sales of dairy products are stable from 2007 compared to 2008). Hence this particular difference, the drop of sales for cheese from 2007 to 2008, is said to be the *most general difference pair* (*mgdp* for short). The queries whose result displays this difference are called *most general difference queries* (*mgdq* for short). This difference also appears for queries q of the current session, q_1^1 , q_3^2 , q_5^2 and q_1^3 , at lower levels of detail. These queries can be said to confirm this difference and are called *drill-down differences* in what follows. On the other hand, query q_4^2 shows that the sales of cheese in a particular region increased from 2007 to 2008. This query is said to be an *exception* to the general difference in what follows.

Suppose now that the log is processed to find the most general difference queries it contains, as well as their drill-down differences and exceptions. Note that this processing uses

the cube schema, more precisely the dimension tables, to detect roll-ups and drill-downs. A recommender system for OLAP analysts should detect that the current user's query is a drilldown difference of one of the mgdq of the log (namely the drop of the sales of cheese). It would then suggest to the user to navigate the cube to see the mgdq, its drill-down differences and exceptions. In our framework, such a suggestion has the form of a graph whose vertices are queries. This graph allows the user to navigate the relevant queries of the log, starting from the current query. Figure 2 illustrates this principle, by depicting two paths in such a graph, computed from what is detected in the log presented in Figure 1. Each arrow can be interpreted as "if you have evaluated this query then you might be interested by that next query". For instance, it is recommended to the user to evaluate query q_2^3 , whose result displays the mgdp, then the drill-down queries that detail the location hierarchy (France first with query q_3^2 , then Loire Valley with query q_5^2) and finally query q_4^2 whose result displays an exception to the general difference in a particular French region. Note that the graph's vertices are the recommended query texts that the user simply has to evaluate if she is interested in the recommendation. For instance, for query q_2^2 , the MDX text would be SELECT {[2007], [2008]} ON ROWS, {[Country.All]} ON COLUMNS FROM [SalesCube] WHERE ([cheese]).

Our framework can be used as a basis for such a recommender system. It is composed of two parts: The processing of the log, and the computation of recommendations. It is detailed after the sections Related work and OLAP data model and query model.

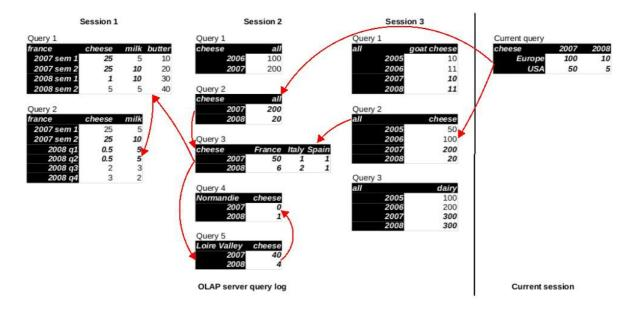


Figure 2: Example of a log and a current session, with some computed recommendations.

RELATED WORK

Anticipating database queries

In a recent paper, Khoussainova et al. (2009) point out the need for systems leveraging former sessions to support database users analyzing large amount of data. The only works we know that proposes to recommend queries for supporting database exploration is those of Chatzopoulou et al. (2009) and Stefanidis et al. (2009). Although these works share some common features with ours, they differ on two important aspects: First they do not assume a particular database schema and hence the roll-up/drill-down relationship is not exploited, and second, the fact that a session is a sequence of queries is not taken into account.

In the context of multidimensional databases, our previous works (Giacometti et al., 2008; Giacometti et al., 2009a) propose a framework and a system for recommending OLAP queries to a current user by taking advantage of former analytical sessions. This framework is based on the proposal of methods for evaluating the distance between multidimensional queries on the one hand, and the distance between sessions on the other hand. Following a

classical collaborative filtering approach, the current session is compared to the sessions found in the log and the sessions close to the current session are used for computing recommendations.

In the present paper our goal is to complement this approach by taking users' discoveries into consideration. The idea is no more to recommend queries of sessions that are close to the current session. Instead, our framework recommends queries based on sessions that investigated the same general difference as the one investigated by the current user.

In the same context, the recent work of Jerbi et al. (2009) recommends OLAP queries to the current user by transforming the current query with user preferences. They suppose that a user profile exists from which the preferences that are the most relevant to the current query are used to transform it into a recommended query. This work is more of a content-based method as it does not take former sessions into account. Note that this is closed to that of personalizing OLAP queries with a user profile (Bellatreche et al., 2005), the main difference being that a personalized query is included in the current query, whereas it is not necessary for the recommended query computed by the method of Jerbi et al. (2009).

Finally, note that the work of Sapia (1999; 2000) shares with our work the goal of predicting the forthcoming OLAP query. However the main concern of this work is to prefetch data, not to guide the user towards interesting parts of the cube.

Discovery-driven analysis of datacubes

To support interactive analysis of multidimensional data, Sarawagi et al. (1998) introduced discovery-driven analysis of OLAP cubes. This and subsequent work resulted in the definition of advanced OLAP operators to guide the user towards unexpected data in the cube or to propose to explain an unexpected result. We now present two of these operators

that can be thought of as implementations of some of the operators of our framework, and that are indeed used for implementing it (see Section Implementing the framework).

The DIFF operator proposed in (Sarawagi, 1999) explores the reasons why an aggregate is lower (or higher) in one cell compared to another. It takes as parameter two cells c and c', and looks into the two isomorphic subcubes C and C' that detail the two cells (i.e., the subcubes that are aggregated to form the observed c and c'). As a result, it summarizes the differences in these two subcubes by providing the pairs of cells (one in C and one in C') that contribute the most to the difference between c and c'.

For instance, on the example given in the second section, a DIFF computed on the two cells in the result of query q_2^2 would include in its answer the two cells in the result of query q_5^2 and the first two cells in the result of query q_3^2 (since in both cases the difference is important), but it will not include the two cells of query q_4^2 (since in this case the difference is not important).

In (Sathe et al., 2001) a RELAX operator has been proposed that can be thought of as the opposite to the DIFF operator. Indeed RELAX tries to confirm at a lesser level of details a particular significant difference, and summarizes the exceptions to this confirmation. In its basic form, the RELAX operator takes as parameter two cells c and c', and rolls up to less detailed levels to check if the difference between c and c' also occurs at these levels. For each of these roll-ups, the most relevant exceptions (i.e., pairs of cells for which the difference does not hold) to this difference are computed.

For instance, on the example given in the second section, a RELAX computed on the two cells in the result of query q_5^2 would include in its answer both the two cells in the result of query q_2^2 (as a general difference that confirms the initial difference at a lesser level of

details) and the two cells in the result of query q_4^2 (that are exception to this general difference since the sign of the difference in this case is the opposite).

For both DIFF and RELAX, various optimizations were proposed to guarantee that these operators can be launched on-line. Both operators perform a single pass over the data. DIFF relies on dynamic programming and RELAX uses an Apriori-like trick. Their efficiency justifies the fact that they are used in our implementation of our framework.

We next discuss briefly how these operators relate to our approach.

Discussion.

First, note that both DIFF and RELAX are slightly different from the other classical OLAP operators (roll-up, slice, etc.), in the sense that they do not produce a cube nor a crosstab as a result, but a list of cells in the navigated cube. This list can be large. The main difference with our present work is that these operators are applied only on query results and they do not take into consideration what other users have discovered. Taking the queries of the log into account can be viewed as a way of filtering the result of these operators, and to propose to the current users only those query results that the former users did find relevant. Indeed, consider the example given in the previous section. Suppose the current user applies the RELAX operator on the result of her/his current query to search for differences that generalize the difference of sales of cheese in USA for 2007-2008. The answer can contain general differences for the sales result at higher levels of dimension products (dairy, food, consumable, etc.), combined with higher levels of dimension location (North-America, America, Outside Europe, etc.), combined with higher levels of dimension time (21st century, etc.). Obviously this answer can be very large. However, in the log there are only three sessions that focused on the drop of the sales of cheese, and thus our framework will propose to the current user to search in this direction first.

Finally, note that discovery-driven analysis is still attracting attention. Indeed, two recent works use a data mining approach to inform the user of potentially interesting regions of a cube by either automatically detecting interesting cells (Cariou et al., 2007) or proposing interesting drill paths (Cariou et al., 2008). In the former case, the goal is simply to highlight in a given query result the cells whose measure deviates the most from a theoretical value computed under independence model hypothesis. In the latter case however, the goal can be seen as recommending drill-down queries to the user. This approach does not take into account former explorations and thus it is very close to the DIFF operator described above.

Session properties used in Information Retrieval

The idea of using former sessions to improve current search is very popular in Information Retrieval (Adomavicius et al., 2005) and Web Usage Mining (Spiliopoulou et al., 2000).

In recent works, properties of the session are inferred to support subsequent searches. For instance, in (Downey et al., 2008), the *information goal* of a session is defined as the last URL visited during the session or alternatively the last click on a search engine result page.

In (Parikh et al., 2008) in the domain of e-commerce, the session goal is a particular event occurring in the session. In this case of the EBay site, the goal of a session is a buy event. This allows enriching all the sessions (and especially the queries of the sessions) with the description of the item bought, which is called the *context* of the session. The authors show how defining the context of a session helps recovering from null result in subsequent searches, provides a better understanding of the queries in the session, or helps generating recommendations.

These works have influenced our approach. Indeed, the mgdq detected in an OLAP session can be viewed as the session context and the drill-down differences and exceptions, if any, can be viewed as the session goals.

OLAP DATA MODEL AND QUERY MODEL

In this section, we define formally the data model and the query model that we use throughout the paper for presenting our framework. The model is a classical star schema queried with MDX queries. We now give the formal definitions. Basic knowledge is assumed on the relational model and query language (relation instance and schema, primary and foreign key, etc.) (see e.g., Abiteboul et al., 1995).

Dimension, level, roll-up/drill-down, member

A dimension D is a relation name with schema $\{L_0, ..., L_d\}$ such that L_0 is the primary key of D.

Given a dimension D with schema $S = \{L_0, ..., L_d\}$, Roll-up and Drill-down are two partial mappings from S to S, defined by: Given an attribute L_j in S, Roll-up $(L_j)=L_k$ if there exists a functional dependency $L_j \rightarrow L_k$ or undefined otherwise, and Drill-down $(L_j)=L_l$ if there exists a functional dependency $L_l \rightarrow L_j$ or undefined otherwise. The attributes of the schema of a dimension are called aggregation levels (or levels for short).

A dimension table for D is an instance of D. For a dimension table D with schema S = $\{L_0, ..., L_d\}$, a member is an element of $\bigcup_j adom(L_j)$ for j in [0,d] $(adom(L_j)$ denotes the active domain of L_j). Given two levels L_j , L_k of a dimension D such that L_k =Roll-up(L_j), we use $m_j < m_k$ to denote that $(m_j, m_k) \in \pi_{\{L_j, L_k\}}(D)$. < is transitive and defines a hierarchy for D.

Fact and Fact table, measure

An n-dimensional fact table F is a relation instance with schema $\{L_1^0, \ldots, L_n^0, m\}$ where $\{L_1^0, \ldots, L_n^0\}$ is the primary key of F, L_i^0 is the primary key of some dimension table D_i. Elements of *dom(m)* are called measures. Given a Fact table F, a fact is a tuple of F.

Note that we consider that, without loss of generality, a fact is associated with only one measure value.

Cube and Cells, cell references

An n-dimensional cube $C = \langle D_1, ..., D_n, F \rangle$ is defined as the classical n + 1 relation instances of a star schema, i.e., D_1 , ..., D_n are dimension tables and F is a fact table. Given an n-dimensional cube $C = \langle D_1, ..., D_n, F \rangle$, a cell reference (or reference for short) over schema $\{L_1, ..., L_n\}$ is an n-tuple $\langle m_1, ..., m_n \rangle$ where $m_i \in dom(L_i)$ is a member of dimension D_i for all $i \in [1, n]$. A cell c is a tuple $c = \langle m_1, ..., m_n, m_n, mes \rangle$ where $\langle m_1, ..., m_n \rangle$ is a reference over $\{L_1, ..., L_n\}$ and *mes* is a value of dom(m). Given a cube C, a cell whose reference is $\langle m_1, ..., m_N \rangle$, is the result of the relational query:

$$\{\langle m_1, \ldots, m_N \rangle\} \bowtie \pi_m(\sigma_{(L_1 = m_1) and \ldots and(L_N = m_N)}(\pi_{L_1, \ldots, L_N; m}((F \bowtie D_1 \ldots \bowtie D_N)))).$$

mes is called the measure of the cell. In what follows we will use measure(c) to denote the measure of the cell c.

Specialisation relation over reference and cells

Given a cube C and two cells r and r', we consider the classical relation over cell references defined by: $r <_{cells} r'$ if for all dimensions D_i with hierarchy $<_i$, either r(i) = r'(i) or $r(i) <_i r'(i)$. This relation is extended to cells as follows: For two cells c, c' of an n-dimensional cube C, c $<_{cells}$ c' if $r <_{cells} r'$ where r is the reference of c and r' is the reference

of c'. Note that this relation corresponds to the one used in the cube lattice (see e.g., Lakshmanan et al. 2003).

Example 1. Consider the motivating example. The cell \langle cheese, 2007, Europe, 100 \rangle has reference \langle cheese, 2007, Europe \rangle and is part of the result of query q. The cell \langle Cheese, 2007, All, 200 \rangle has reference \langle cheese, 2007, All \rangle and is part of the result of query q_2^2 . We have \langle cheese, 2007, Europe, 100 $\rangle <_i \langle$ cheese, 2007, All, 200 \rangle .

Multidimensional query and query result

In this article, the multidimensional queries considered, i.e., logged or recommended, are the ones expressed with MDX, the de facto standard. As in our previous work (Giacometti et al., 2008; Giacometti et al., 2009), we define multidimensional queries as sets of references in the following way: Given an n-dimensional cube $C = \langle D_1, \ldots, D_n, F \rangle$, let R_i be a set of members of dimension D_i for all $i \in [1, n]$, a query over C is the set of references $R_1 \times \ldots \times R_n$. This definition complies with the MDX standard. Indeed, given an MDX query: SELECT s_1 ON ROWS, s_2 ON COLUMNS, ... FROM f WHERE w, each of $s_1, s_2,...$ and w respectively defines a relational query over dimension tables, the Cartesian product of which corresponds to our definition of query. Given a cube C, the result of a query q on C is the set of cells whose references are in q.

In what follows, we note $r \in q$ to denote that r is a reference of a query q and $c \in q$ to denote that c is a cell of the result of a query q. r(i) denotes the ith member of a reference r. When the context is clear, a query q will be confounded with its result, and we note cells(q) the set of cells of a query q. Example 2. Consider the motivating example. The current query q is the set of references $\{\text{cheese}\} \times \{2007, 2008\} \times \{\text{Europe, USA}\}$. Its result is the set of cells $\{\langle \text{cheese, 2007, Europe, 100} \rangle$, $\langle \text{cheese, 2008, Europe, 10} \rangle$, $\langle \text{cheese, 2007, USA, 50} \rangle$, $\langle \text{cheese, 2008, USA, 5} \rangle$ }. This query can be expressed in MDX over a cube called SalesCube as: SELECT {[Europe], [USA]} ON ROWS, {[2007], [2008]} ON COLUMNS FROM [SalesCube] WHERE ([cheese])

Session, log

A session is a sequence of queries, and a log is a set of sessions. We denote the set of queries of a session s by queries(s) and the set of queries of a log L by queries(L). For instance, the log illustrated Figure 1 is the set { $\langle q_1^1, q_1^2 \rangle$, $\langle q_1^2, q_2^2, q_3^2, q_4^2, q_5^2 \rangle$, $\langle q_3^1, q_3^2, q_3^2 \rangle$ }.

THE RECOMMENDER SYSTEM FRAMEWORK

Overview of the approach

Recommendations are computed on the basis of the differences discovered in the log. The key idea is to detect the difference that the current query is investigating and to recommend the queries in the log that investigated the same difference.

More precisely, the log is preprocessed offline in the following way: (1) The log is examined to discover the pairs of cells whose measure differ significantly, to retain the most general ones (the most general difference pairs, mgdp) as well as the queries that contains them (the most general difference queries, mgdq). (2) For such pairs, a structure called *investigation* is created that records the set of mgdq and, at a lower level of detail, the queries that confirm the difference (their drill-down differences), and the queries that contradicts the difference (their exceptions).

Recommendations are computed online each time a current query is added to the current session by the current user. The current query is analyzed to detect to which investigations it corresponds (this query may be itself a mgdq, a drill-down difference, or an exception of what is detected in the log). Then a navigation plan (a set of queries arranged in a graph) is proposed for the current user to see drill-down differences or exceptions to the mgdq, by using the queries of the investigations.

In what follows, we detail the framework, starting with explaining how the log is processed and then how recommendations are computed.

Difference pairs

 $c <_{cells} c$ '' and c' $<_{cells} c$ '''.

We now define the pairs of cells that will be considered during the processing of the log. First note that the specialization relation over cells can be extended to pairs of cells in the following way.

Definition 1 (specialization over pairs). Let C be a cube and c, c', c'', c''' be four cells in C. The pair $\langle c, c' \rangle$ is a generalization of $\langle c'', c''' \rangle$, noted $\langle c, c' \rangle <_{\text{cells}} \langle c'', c''' \rangle$ if both

Example 3. Let $c = \langle \text{ cheese, 2007, all, 200} \rangle$, $c' = \langle \text{ cheese, 2008, all, 20} \rangle$, $c'' = \langle \text{ cheese, 2007, France, 50} \rangle$, and $c''' = \langle \text{ cheese, 2008, France, 6} \rangle$ be four cells in the cube analyzed, that appear in the results of query q_2^2 and q_3^2 . We have $\langle c, c' \rangle <_{\text{cells}} \langle c'', c''' \rangle$.

If we have $\langle c,c' \rangle <_{cells} \langle c'',c''' \rangle$, we will say that $\langle c,c' \rangle$ is a roll-up pair of $\langle c'',c''' \rangle$ and $\langle c'',c''' \rangle$ is a drill-down pair of $\langle c,c' \rangle$. Moreover, if $\langle c'',c''' \rangle$ is a drill-down pair of $\langle c,c' \rangle$ and sign(measure(c'') – measure(c''')) \neq sign(measure(c) – measure(c')) we will say that $\langle c'',c''' \rangle$ is an exception pair of $\langle c,c' \rangle$. Given a set S of pairs of cells, the most general pairs are the pairs of S that have no roll-up pairs in S.

Definition 2 (most general pairs). Let S be a set of pairs of cells. The most general pairs of S is denoted by the set max $<_{\text{cells}}$ (S). For a given pair of cells $\langle c, c' \rangle$ of S, the set of the most general pairs for $\langle c, c' \rangle$ in S is the set:

 $\max <_{\text{cells}} \left(\left\{ \left\langle c^{\prime\prime}, c^{\prime\prime\prime} \right\rangle \in S \middle| \left\langle c^{\prime\prime}, c^{\prime\prime\prime} \right\rangle is \ a \ roll - up \ pair \ of \ \left\langle c, c^{\prime} \right\rangle \right\} \right).$

In what follows we will call a significant difference pair (or difference pair for short) a pair of cells such that their measures differ significantly. This significance is computed in two steps. First, a user-defined function *fdp* on which we do not impose particular requirements is used to detect base difference pair (examples of such functions are given in the section "implementing the framework").

Definition 3 (base difference pair). Let C be a cube, fdp be a Boolean function over the pairs of cells in C and c', c be two cells in C. The pair $\langle c, c' \rangle$ is a difference pair for C with regards to fdp if fdp(c,c')=true.

Example 4. If the function *fdp* outputs true if the measures differ at least by a factor of 10, then the pair of cells $\langle c, c' \rangle$ of Example 3 is a base difference pair.

The operator *difference* outputs the pairs of cells in a query q that are base difference pairs, i.e., difference(fdp, q) = { $\langle c, c' \rangle \in q \mid fdp(c, c')$ is true} for some Boolean function fdpover pairs of cells. For a given base difference pair $\langle c, c' \rangle$, we define its roll-up (resp. drilldown) difference pairs as its roll-up (resp. drill-down) pairs that show a significant difference w.r.t. $\langle c, c' \rangle$. This significance is computed with another user-defined Boolean function, example of which is given in the section "implementing the framework".

Definition 4 (roll-up/drill-down difference pairs). Let $\langle c, c' \rangle$ be a difference pair, $\langle c'', c''' \rangle$ be one of its roll-up (resp. drill-down) pairs and *r* be Boolean function over couples of pairs of cells. We say that $\langle c'', c''' \rangle$ is a roll-up difference pair (resp. q' is a drill-down difference pair) for $\langle c, c' \rangle$ if r(c, c', c''') = true.

The next operators detect, for a pair $\langle c, c' \rangle$, a set of queries Q and a Boolean function r, which are the pairs of Q that are roll-up (resp. drill-down, resp. exception) difference pairs for $\langle c, c' \rangle$. Formally, rollupDifferencePairs(c, c', Q, r) = { $\langle c'', c''' \rangle$ | $\exists q \in Q$ with $\langle c'', c''' \rangle \in q$ and $\langle c'', c''' \rangle <_{cells} \langle c, c' \rangle \land r(c, c', c'', c''') = true$ }, drilldownDifferencePairs(c, c', Q, r) = { $\langle c'', c''' \rangle | \exists q \in Q$ with $\langle c'', c''' \rangle = true$ }, exceptionPairs(c, c', Q) = { $\langle c'', c''' \rangle | \exists q \in Q$ with $\langle c'', c''' \rangle | \exists q \in Q$ with $\langle c'', c''' \rangle | \exists q \in Q$ with $\langle c'', c''' \rangle | \exists q \in Q$ with $\langle c'', c''' \rangle | \exists q \in Q$ with $\langle c'', c''' \rangle | \exists q \in Q$ with $\langle c'', c''' \rangle | \exists q \in Q$ with $\langle c'', c''' \rangle | \exists q \in Q$ with $\langle c'', c''' \rangle | \exists q \in Q$ with $\langle c'', c''' \rangle | \exists q \in Q$ with $\langle c'', c''' \rangle | \exists q \in Q$ with $\langle c'', c''' \rangle | \exists q \in Q$ with $\langle c'', c''' \rangle | \langle c, c' \rangle | \langle c, c' \rangle | \langle c, c' \rangle | \langle c'', c''' \rangle | \langle c, c'' \rangle | \langle c'', c''' \rangle | \langle c, c'' \rangle |$

In what follows, base difference pairs, roll-up difference pairs and drill-down difference pairs will be called simply difference pairs. A most general difference pair (mgdp) of a set S of pairs of cells is a most general pair of S that is also a difference pair.

Example 5. Recall Examples 3 and 4. In Figure 1 every cell that is part of a difference pair has its measure in bold face. Base difference pairs are detected with the Boolean function used in example 4, and their roll-up and drill-down difference pairs are detected with a function outputting true if, for two difference pairs of cells $\langle c, c' \rangle$ and $\langle c'', c''' \rangle$, $\frac{measure(c'') - measure(c''')}{measure(c) - measure(c')} > \beta$ for some threshold $\beta > 0$. If $\langle c, c' \rangle$ and $\langle c'', c''' \rangle$. If S is the set of all pairs of cells in the queries in session 2, then

 $\langle c, c' \rangle$ is the most general difference pair of $\langle c'', c''' \rangle$ in S.

Difference queries

We define a difference query to be a query whose result displays one or more difference pairs. A query is a roll-up (resp. drill-down) difference query of a difference query if its result confirms the difference at a higher (resp. lower) level of detail. An exception is a query that contradicts a difference at a lower level of detail. The following definitions formalize these notions.

Definition 5 (difference query). Let C be a cube, fdp be a Boolean function over the pairs of cells in C. A query q over C is a difference query if there exist two cells c, c' \in q such that the pair $\langle c, c' \rangle$ is a difference pair for C and fdp.

Definition 6 (roll-up/drill-down/exception difference query). Let q and q' be two queries, and let $\langle c,c' \rangle$ be a difference pair in q. We say that q' is a roll-up (resp. drill-down, resp. exception) difference query for q if there exists a difference pair $\langle c'',c''' \rangle$ in q' that is a rollup (resp. drill-down, resp. exception) difference pair $\langle c,c' \rangle$. q' is said to be a roll-up (resp. drill-down, resp. exception) difference query for q w.r.t. the pair $\langle c,c' \rangle$.

The next operators detect, for a pair $\langle c, c' \rangle$ and a set of queries Q, which are the queries of Q that are roll-up (resp. drill-down, resp. exception) difference queries w.r.t. $\langle c, c' \rangle$. Formally, rollupDifference(c, c', Q) = {q \in Q | q is a roll-up difference query w.r.t. $\langle c, c' \rangle$ }, drilldownDifference(c, c', Q) = {q \in Q | q is a drill-down difference query w.r.t. $\langle c, c' \rangle$ }, and exception(c, c', Q) = {q \in Q | q is an exception difference query w.r.t. $\langle c, c' \rangle$ }.

Example 6. Continuing Example 4, q_2^2 is a difference query, as is the current query q. Thus q_2^2 is a roll-up difference query for q, and a roll-up difference query for the difference pair $\langle \langle \text{ cheese, 2007,Europe, 100} \rangle, \langle \text{ cheese, 2008,Europe, 10} \rangle \rangle$.

A most general difference query (mgdq) is a query that contains a most general difference pair.

Definition 7 (mgdq). Let q be a query, S be a set of pairs of cells and $\langle c, c' \rangle$ be a pair in S. q is a mgdq if it contains a pair of S that is a most general difference pair of S.

Example 7. Consider the set of queries of session 2 Q = { q_1^2, \ldots, q_5^2 }, and the difference pair $\langle \langle \text{ cheese, 2007, Europe, 100} \rangle, \langle \text{ cheese, 2008, Europe, 10} \rangle \rangle$. q_2^2 is the mgdq of Q. Query q_4^2 is an exception difference query of q_2^2 .

ALGORITHMS FOR THE RECOMMENDER SYSTEM

This section introduces the algorithms underlying our approach.

Processing the log

We begin with the algorithm used to discover the various kinds of difference pairs from a log file and relate them together.

First, Algorithm 1 processes the log to discover the mgdq, their drill-down differences and exceptions. This algorithm outputs a set of what we call *investigations*, i.e., the various queries that investigated a particular difference pair. Note that one investigation is created per mgdp discovered in the log, provided this mgdp comes with some drill-down difference pairs or exception pairs.

Definition 8 (investigation). An investigation i for a log L is a tuple $\langle c, c', M, D, E \rangle$ where $\langle c, c' \rangle$ is a most general difference pair appearing in L, M, D and E are subsets of queries(L), M is the set of queries that contains $\langle c, c' \rangle$, D is the set of drill-down difference queries w.r.t. $\langle c, c' \rangle$, E is the set of exception difference queries w.r.t. $\langle c, c' \rangle$, and at-least one of D, E is non-empty.

Algorithm 1: discovering investigations Input: A log L, a Boolean function fdp, a Boolean function r Output: A set I of investigations

```
I, DP, RDP, MP \leftarrow \emptyset
// detect base difference pairs
foreach query q \in queries(L) do
       DP = DP U difference(fdp,q)
// detect all their roll-up difference pairs
foreach pair p \in DP do
       RDP = RDP \cup rollupDifferencePairs(p, queries(L), r)
// retain only the most general
MDP = max <_{cells} (RDP)
// detect drill-down difference queries and exception queries
foreach m \in MDP do
       M = \{q \in queries(L) \mid m \in q \}
       D = drilldownDifference(m, queries(L))
       E = exception(m, queries(L))
       // update the set of investigations
       if D \neq \emptyset or E \neq \emptyset then
           I = I \cup \langle m, M, D, E \rangle
```

To express the time complexity of this algorithm, we consider the number n_c of cells in the log file. Then $C_{n_c}^2$ is the number of pairs in the log and $(C_{n_c}^2)^2$ is the number of couples of pairs in the log. To simplify, we use $n = C_{n_c}^2 = \frac{n_c \times (n_c - 1)}{2}$. The time complexity is: n (for detecting base difference pairs) + n² (for detecting the roll-up difference pairs) + n² (for computing the mgdp) + 2n² (for detecting drill-down difference queries and exception queries), and thus in O(n²).

Note that for a given investigation i, a query can be at the same time mgdq or drilldown difference or exception. Thus the queries in i are labeled with their type (mgdq, drilldown difference or exception) and are associated with their pair of cells that is the drill-down or exception pair w.r.t. the mgdp. In an investigation i =<m, M, D, E>, m is called the difference pair of the investigation. For a set of investigations I, mgdq(I) is the set of mgdq of every investigation in I. Example 8. Consider the log of Figure 1. Suppose the pair of cells $t_1 = \langle$ cheese, 2007sem1, France, 25 \rangle , \langle cheese, 2008sem1, France, 1 \rangle is detected as a base difference pair for query q_1^1 . The pair $t_2 = \langle$ cheese, 2007, all, 200 \rangle , \langle cheese, 2008, all, 20 \rangle is detected as a roll-up difference pair of t_1 . It is also an mgdp of this log. Thus query q_2^2 is a mgdq of the log, as well as query q_2^3 since both queries contain t_2 . For these mgdq, queries q_1^1 , q_2^1 , q_3^2 , q_5^2 are drilldown difference queries and queries q_3^2 , q_4^2 , q_1^3 are exception queries. The following investigation is created: $\langle t_2, \{q_2^2, q_2^3\}, \{q_1^1, q_2^1, q_3^2, q_5^2\}, \{q_3^2, q_4^2, q_1^3\}$. Similarly, Algorithm 1 produces two other investigations corresponding to the mgdp \langle milk, 2007sem2, France, 10 \rangle , \langle cheese, 2008sem1, France, 1 \rangle and \langle milk, 2008sem1, France, 10 \rangle , \langle cheese, 2008sem1, France, 1 \rangle (see Figure 3).

| difference pair | mgdq | drill-down queries | exceptions |
|-----------------------------------------------|--------------------|----------------------------------|---------------------------|
| \langle cheese, 2007, all, 200 $ angle$ | | | 2 2 2 |
| \langle cheese, 2008, all, 20 \rangle | $\{q_2^2, q_2^3\}$ | $\{q_1^1, q_2^1, q_3^2, q_5^2\}$ | $\{q_3^2, q_4^2, q_1^3\}$ |
| \langle milk, 2007sem2, France, 10 $ angle$ | | | |
| $\langle cheese, 2008sem1, France, 1 \rangle$ | $\set{q_1^1}$ | $\{q_2^1\}$ | Ø |
| \langle milk, 2008sem1, France, 10 $ angle$ | | | |
| $\langle cheese, 2008sem1, France, 1 \rangle$ | $\set{q_1^1}$ | $\{q_2^1\}$ | Ø |

Figure 3: Result of the processing of the log.

Computing recommendations

The Algorithms for computing recommendations are given below. In their simplest form, recommendations are sets of queries extracted from investigations. A more sophisticated form for presentation to the user is to arrange these queries into a graph for the user to navigate. Given a current session cs, a current query q and a set of investigations I, the recommender system first identifies in I the set of mgdp to which q can be related. For such an mgdp m, q can be either a drill-down difference query w.r.t. m, a roll-up difference query w.r.t. m, or an exception w.r.t. m. In each case a specific function is used to construct the recommendation from the investigation whose difference pair is m.

```
Algorithm 2: Recommendations for a current query
Input: A current query q, a set I of investigations, a Boolean function fdp
Output: A graph G of recommended queries
G \leftarrow \langle \emptyset, \emptyset \rangle
M \leftarrow mgdq(I)
foreach difference pair \langle c, c' \rangle of difference (q, fdp) do
     // first check if q is a drill-down difference
    C ← rollupDifference(c,c',M)
    if C \neq \emptyset then
         G \leftarrow G \cup recommendDrilldown(c,c',q,C)
     // then check if q is a roll-up difference
     C \leftarrow drilldownDifference(c,c',M)
     if C \neq \emptyset then
            G \leftarrow G \cup recommendRollup(c,c',q,C)
     // finally check if q is an exception to a difference
     foreach difference pair \langle x, x' \rangle of m \in M do
         C \leftarrow \text{exceptions}(x, x', \{q\})
         if C \neq \emptyset then
                 G \leftarrow G \cup recommendException(c,c',q,C)
```

Function *recommendDrilldown* is given below. The idea is to recommend the queries of the investigations which mgdq is a roll-up difference query of the current query, with the queries of the session arranged in a given order (first the mgdq, then the drill-down differences of the current query, etc.). The recommendation is a navigation plan, i.e., a graph of queries rooted in the current query q. The other functions used in Algorithm 2 for computing recommendations follow the same general principle. For instance, if the current

query q is detected as an exception of the mgdq of an investigation, then it makes sense to present first the exceptions of the mgdq that are the roll-up difference queries of q, and then the exceptions of the mgdq that are drill-down difference queries of q.

```
Function recommendDrilldown(c,c',q,C)
```

```
Input: A difference pair \langle c,c' \rangle, a current query q, a set C of difference pairs
Output: A graph G = \langle V, E \rangle of queries
E \leftarrow \emptyset
V ← Ø
foreach pair m \in C do
     // get the investigation having m as mgdp
     i \leftarrow \langle m, M, D, X \rangle
     //create vertices
     V L V M U D U X
     //create edges
     // arrange the queries of i into a graph
     let S_1 = drilldownDifference(c,c',D) // the drill-down
     differences of q
     let S_2 = exceptions (c, c', M) // the exceptions to q in M
     let S_3 = D-S_1 // the drill-down diff. to m which are not drill-down diff. of q
     let S_4 = E - S_2 // the exceptions to m which are not exceptions of q
     // 1. Link q to the most general queries M
     E \leftarrow (q \times M) \cup (M \times M)
     // 2. Link the most general queries to the drill-down diff. of q
     E \leftarrow E \bigcup (M \times S_1) \bigcup (S_1 \times S_1)
     // 3. Link the drill-down diff. of q to the exceptions to q
     E \leftarrow E \bigcup (S_1 \times S_2) \bigcup (S_2 \times S_2)
     // 4. Link the exceptions of q to the drill-down diff. to m
     E \leftarrow E \bigcup (S_2 \times S_3) \bigcup (S_3 \times S_3)
     // 5. Link the drill-down diff. of m to the exceptions to m
     E \leftarrow E \bigcup (S_3 \times S_4) \bigcup (S_4 \times S_4)
```

Example 9. Consider the log of Figure 1. The pair of cells $t_1 = \langle$ cheese, 2007, Europe, 100 \rangle , \langle cheese, 2008, Europe, 10 \rangle is detected as a difference pair for the current query. It is a drilldown pair of pair $t_2 = \langle$ cheese, 2007, all, 200 \rangle , \langle cheese, 2008, all, 20 \rangle that is one of the most general difference pair detected in the log. Thus a recommendation for the current query will use the investigation $\langle t_2, \{q_2^2, q_2^3\}, \{q_1^1, q_2^1, q_3^2, q_5^2\}, \{q_3^2, q_4^2, q_1^3\} \rangle$ whose queries will be arranged into a graph as depicted by Figure 4. Note that few links between queries inside S_1 and S_2 are missing to alleviate the schema. In this example, there is no recommendation corresponding to the sets S_3 and S_4 .

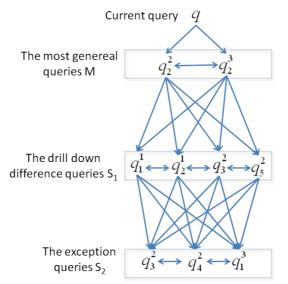


Figure 4: Navigation plan of Figure 1 resulting from recommender system

IMPLEMENTING THE FRAMEWORK

In this section we describe our implementation of Algorithms 1 and 2 that are at the core of our framework. We used Java and the Mondrian OLAP engine (Pentaho, 2009) to process and recommend MDX (Microsoft, 2008) queries.

In our implementation, the detection and construction of investigations is an offline process that reads a log file and resubmits the queries to detect difference pairs in their result. In the framework, the detection of base difference pairs relies on a function *fdp* used as a parameter of Algorithm 1. Our implementation proposes basic functions for this test relying on the comparison of the difference *measure*(*c*) – *measure*(*c*') > α or ratio $\frac{measure(c)}{measure(c')} > \alpha$ of two cells' measures with a given threshold α . Comparisons can be done for all pairs $\langle c, c' \rangle$ of cells in a query result or only for all pairs $\langle c, c' \rangle$ along a particular dimension.

The implementation of the operators rollupDifferencePairs, drilldownDifferencePairs and exceptionPairs for detecting the various types of difference pairs relies on the RELAX and DIFF operators proposed by Sarawagi (Sarawagi, 1999; Sathe et al., 2001). We use the Java implementation named iCube that is freely available for download (Sarawagi, 2009). These operators have a built-in function r to detect if a pair's difference is significant w.r.t. another given pair. It is to be noticed that, due to the lack of a standard Java API for OLAP, part of the implementation effort has been spent on the interoperability between Mondrian and iCube.

To implement the operators rollupDifference, drilldownDifference and exception from the RELAX and DIFF operators, a function is needed that detects if the results of these operators appears in a given set of queries. In our implementation, we use the function *detect* that, given a difference pair for a query q detects in a set Q if there are roll-up differences, drill-down differences or exceptions to the pair, with the operator *op*.

```
Function detect(q,c,c',op,Q)
```

```
Input: A query q, a pair of cells \langle c, c' \rangle, an operator op, a set of queries Q

Output: A set S of queries

foreach (x, x') \in op(q, c, c') do

foreach query q' \in Q do

if (x, x') \in q' then

S \in SU \{q'\}
```

In a call to function *detect*, the *op* operator can be either DIFF or RELAX. For instance, if DIFF is used and Q is the server log, the call detect(q, c, c', DIFF, Q) detects the queries of the log that are drill-down difference queries of q w.r.t. $\langle c, c' \rangle$. As the result of the

RELAX operator contains both generalizations and exceptions to generalizations for a given pair of cells, it is used to detect both roll-up differences and exceptions. Thus the detection of exceptions to a pair $\langle c'', c''' \rangle$ is done by calling detect(q, c, c', RELAX, Q) where $\langle c, c' \rangle$ is a drill-down pair of $\langle c'', c''' \rangle$ and by checking that the exception pairs obtained are indeed drilldown pairs of $\langle c'', c''' \rangle$.

EXPERIMENTS

In this section, we describe the experiments we conducted to illustrate the effectiveness of our approach. These tests consist essentially in a precision/recall analysis of the recommendations computed from a query log composed of several sessions. The sessions are synthetically generated sequences of MDX queries, produced with our log generator, over the Foodmart test database supplied with the Mondrian OLAP engine. We first describe the generator and then present the experiments.

The log generator

Our log generator is implemented in Java. It produces a log of X sessions, each of them consisting of at-most Y queries. To fit the context of discovery-driven analysis, each session simulates a discovery-driven analysis session by using whenever possible the *icube* operators DIFF or RELAX.

The Z parameter is a number that is used to play with the density of the log. It represents the number of dimensions (the Z first dimensions out of the total number of dimensions of the considered cube) that can be manipulated in a session to explore the cube. The higher this number, the higher the probability of exploring different parts of the cube, and hence the sparser the log.

Finally, the function *fdp* is used to detect difference pairs.

Algorithm 3: log generator

Input: a number (X) of sessions, a maximal number (Y) of queries per session,

a number (Z) of dimensions in the pool, a function fdp for detecting difference pair O to the level A

Output: a log L

// create X sessions as follows:
Repeat X times

```
// create the first query
Randomly select two dimensions d_1, d_2 among the Z dimensions
Create the first MDX query as:
     SELECT d1.all.Children ON ROWS,
             d2.all.Children ON COLUMNS
     FROM Sales;
// create subsequent queries
Let y be a random integer in [2, Y]
Repeat y times
  Let q be the query created previously
  Randomly select a difference pair p in the result of q
  Randomly select op in {DIFF, RELAX}
  Apply op on the pair p and get a set S of one member per
  dimension
  // generate one query that contains one difference pair of the result of op
  If S \neq \emptyset
    For each member m of dimension d of S
       Randomly choose M={m} or M={m.Parent.Children}
       Modify q by substituting in q the members in dimension d
       by the members in M
  If S = \emptyset
    Randomly select among the Z dimensions a dimension d whose
     displayed level is all
    Modify q by adding d.all.Children
```

The experiments

The experiments were conducted on a Xeon E5430 with 32 GB RAM, running Linux

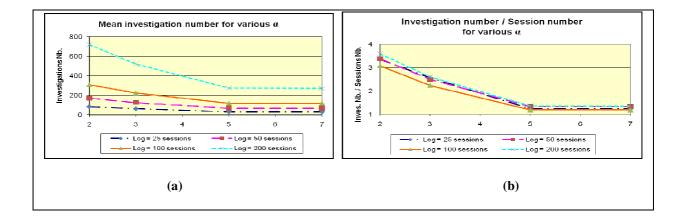
CentOS5. We used 5 generated log files of quite high density (5 dimensions out of the 13

dimensions available for the FoodMart cube). Four of them were processed for computing investigations. They contained 25 sessions (119 queries), 50 sessions (242 queries), 100 sessions (437 queries) and 200 sessions (936 queries) respectively.

The processing was done with Algorithm 1 and took from less than 1 hour to 24 hours depending on the size of the log file and the value used for detecting the difference pairs. The fifth log file contained 25 sessions and was only used for choosing the current queries for which recommendations were to be computed. For each session of size s, a random n in [1,s] is chosen, the final n queries of the session were removed and played the role of the expected queries. The (s-n)th query of the session played the role of a current query.

Our first experiments tested the parameter α used in the function that detects difference pairs by computing the ratio between two cells' measures. This value should be small enough to be able to propose at-least one recommendation but also big enough not to overwhelm the user with recommendations. Ideally it should be such that the ratio $\frac{(number of investigations)}{(number of sessions)}$ is close to 1 if each session indeed investigates one particular

mgdp. For each log file, four values of α were tested: 2, 3, 5 and 7. For the log containing 25 sessions, 8 values were tested: 0.5, 2, 3, 5, 7, 10, 15 and 25. The results of these tests are depicted in Figure 5.



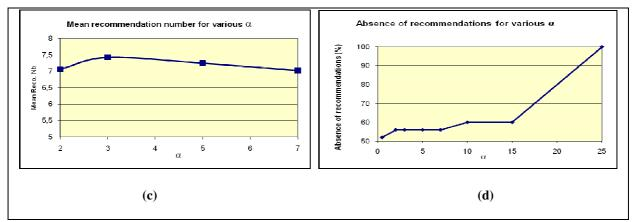


Figure 5: Assessing the value of α .

As expected, Figure 5 (a) shows that α directly influences the number of investigations detected in the log. More interestingly, Figure 5 (b) shows how α relates to the number of investigations per session. Note that the evolution is similar whatever the size of the log. Thus in what follows, unless otherwise stated, a mean is computed over all log files. Figure 5 (c) shows that the mean number of recommended queries for various α is quite stable with a maximum for $\alpha = 3$. Figure 5 (d) shows as expected, for the log of 25 sessions, that the less investigations, the more absences of recommendations. These tests suggest that for this dataset, a value for α in [3,5] would be a good candidate, which was confirmed by our precision test (see below).

We next evaluated the time taken to compute recommendations, focusing on the on-line phase. In this test, the time used to arrange the recommended queries into a graph is not taken into account. It means that we evaluated the time taken by Algorithm 2 but with functions recommendDrilldown, recommendRollup and recommendException simply delivering lists of recommended queries. Figures 6 and 7 show that whatever the value for α and the number of investigations or the log size (in terms of number of queries), this time does not exceed 72 ms, and seems to grow linearly with the number of investigations (resp., the log size). Note that, as expected, the higher α , the more efficient the computation, since α directly impacts the number of investigations to be searched to compute recommendations.

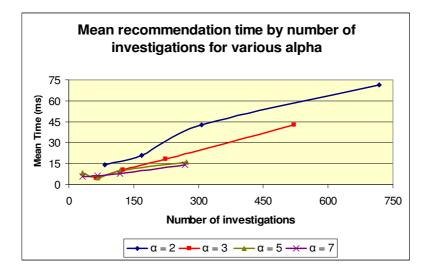


Figure 6: Mean recommendation time by number of investigations for various α.

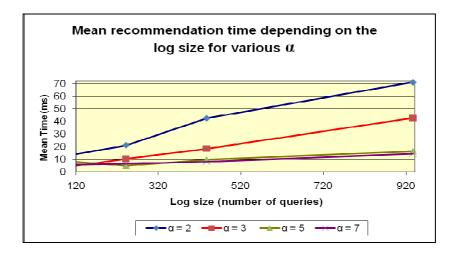


Figure 7: Mean recommendation time by log size for various α.

Our final tests consisted in evaluating, for a set of 25 current queries, to what extent the recommended queries were relevant by a precision/recall analysis. Regular precision and recall would assess the fraction of the n removed queries found in the set of recommended queries. In our case, given that it is very unlikely to have in the log files the same query twice, precision and recall were computed w.r.t. the members found in the queries. Thus precision gives the number of members both expected and recommended divided by the number of members that are recommended, and recall gives the number of members both expected and recommended divided by the number of members that are expected. Figure 8 displays the results of these tests. Figure 8 (a) shows the mean precision which is very high, for the best mean recall which is very low. The low recall is easily explained by the fact that the set of expected members (from the n removed queries of the chosen session) can be very large and can very seldom appear in the set of recommended members. Nevertheless, in these cases, the achieved precision is very satisfactory, showing that recommendations indeed focus on what is expected. Precision alone is given in Figure 8 (b) and (c) for various values of α . Figure 8 (b) takes into account the cases when no recommendation can be issued, with a precision only above average. However, when recommendations can be issued (Figure 8 (c)), the achieved precision is very high, demonstrating the effectiveness of the approach for logs of a rather high density.

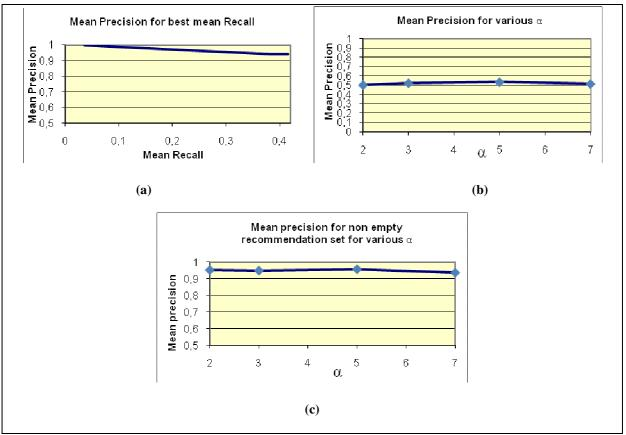


Figure 8: Precision / Recall analysis.

ON THE FEASABILITY OF THE APPROACH

In this section, we briefly comment the feasibility of our approach, beyond the prototypical implementation, to adapt it to real OLAP systems. Recall that in what we have presented so far, the approach is a two-step process. The first phase processes the log off-line to discover investigations. This phase is very time consuming since it has to resubmit the queries of the log and to pair cells of all the answers (Ordonez et al., 2009). The second phase computes recommendations by accessing investigations. Our tests showed that this phase can be implemented efficiently if the list of investigations is in main memory.

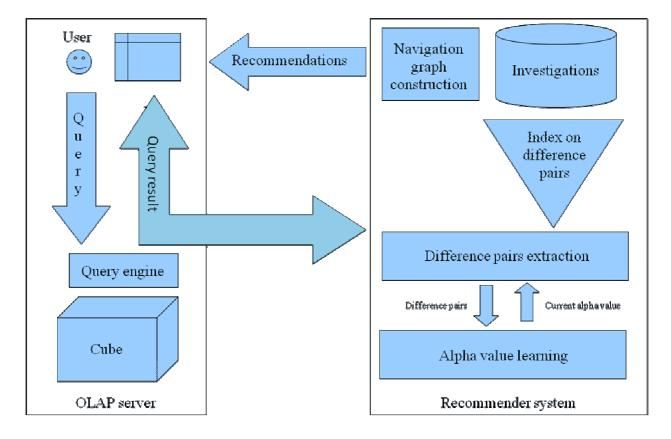


Figure 9: Architecture of a recommender system for discovery-driven analysis.

In a real setting, as illustrated in Figure 9, the off-line phase is purely suppressed. Instead, investigations are created and maintained on the fly during the current user analysis. To this end, a dedicated server for maintaining and searching investigations is needed. Each time a user (current) query arrives, it is passed to the OLAP query engine to be executed and once the result is known, it is passed to the recommender system to be analysed and to give rise to recommendations. The recommender system maintains a list of investigations indexed by their difference pairs. The list includes the investigations created for the current analysis session.

The recommender system analyses the current query result q using the following architecture (data structures needed are discussed in the next subsection). For each difference pair detected d in q, an index to access investigations is used to find the investigations to which d is either a rollup, a drilldown, or an exception. If no investigation is found, a new investigation with d as mgdp is created and the index is modified accordingly. Otherwise, for each investigation found, recommendations are generated using Algorithm 2. Then the investigation is modified (q is added w.r.t. its relation with the difference pair of the investigation), and so is the index, if d is the new difference pair of the investigation.

Data structure and organisation needed

With this setting, it is easy to see that the most time consuming phase is the first one, that raises the following problem: Given a pair of cells p, find the roll-up or drill-down pairs of cells of p. That is, given a cell reference, find all its ancestors or descendants.

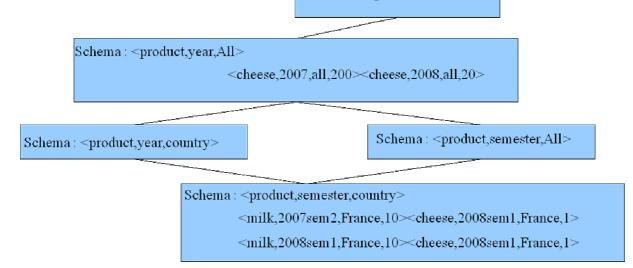
To the best of our knowledge, no index mechanism exist in the literature that can help solving this particular problem efficiently (even though some storage techniques could be adapted, see e.g., Lakshmanan et al. 2003). We propose the following indexing mechanism that is basically a set of pairs, together with the dimension tables. Our index relies on the lattice of cuboids to store pairs of cells. It means that all the pairs having a given schema are stored altogether. For instance, consider the 2 pairs of cells: \langle cheese, 2007, all, 200 \rangle , \langle cheese, 2008, all, 20 \rangle and \langle milk, 2008sem1, France, 10 \rangle , \langle cheese, 2008sem1, France, 1 \rangle . These two pairs have the same schema and thus are stored together. Note that, by definition of investigation, we have to store only the most general difference pairs in the index. Each cuboid points to its direct ancestors and descendants.

To find all the ancestors or descendent of a pair p, the lattice of cuboids is used as a search structure. The schema of p is used to locate the cuboid it belongs to. If the pair already exists in the cuboid, corresponding investigations are accessed and recommendation can be computed. Otherwise, if the pair does not exist in the cuboid, all cuboids that are ancestors or descendants of the current cuboid are searched recursively for correspondence with p.

In addition to the dimension tables, in a given cuboid, an efficient data structure, like for instance a trie, is needed to search for an ancestor/descendant of a given cell. Once a difference pair is found that is an ancestor or a descendant of a given pair, a pointer is used to access its investigation.

Lattice of cuboids

Schema : <product,All,All>



Dimension tables

| Location dimension table | | Time dimension table | |
|--------------------------|--|----------------------|------------------------|
| Continent Country Region | | | Year Semester |
| Europe | | Normandie | 2007-200 ~sem 2 |
| Europe | | Loire Valley | 2007-2007sem1 |
| | | - | 2008 2008sem2 |
| | | | 2008 2008sem1 |

Figure 10: Detail of the index mechanism.

This index is illustrated Figure 10, that partly displays the index for the investigations given Figure 3. Empty cuboids like the one for schema \langle product, year, country \rangle will not be stored in practice.

Adjusting the value of the parameter a

Our approach heavily relies on the value of the α parameter that is used to detect if a pair of cells is indeed a difference pair. This value depends on the distribution of the measures in the cube and on the function *fdp* used to detect base difference pair. In the new setting that we are describing, the value for α could be learned by the system on the fly. Assume the recommender system maintains a value guessed from the analysis of the query result. Each time a current query is processed (i.e., the result is scanned for difference pairs), this result is used as a sample of the data of the cube. The recommender system then updates the value for α based on this sample of the data of the cube and on the *fdp* function. For instance, suppose that *fdp* compares the ratio of two cell measures with the value of α . To learn the value of α , the recommender systems records the mean μ and the standard deviation σ of these ratios, with no processing overhead since the ratios are computed to detect difference pairs. A naïve estimation for α can be for instance $\mu + \sigma$. Note that the fact that a recommendation suggested by the system has been followed by the user can also be taken into account for adjusting the value of α .

CONCLUSION

In this paper we propose a framework for recommending queries to support OLAP discovery-driven analysis. The key idea is to infer from the log of the OLAP server what former users were investigating, and to use this information as a basis for helping the current user to navigate the cube. This framework is implemented with Java and the Mondrian OLAP

engine to recommend MDX queries. Our preliminary tests show that our system proposes recommendations of promising good precision.

Achieving a scalable, more efficient and effective implementation of the framework is the first of our future work. Increasing effectiveness can be done by recommending queries even when our approach fails in computing any. This can be done by incorporating other recommendation techniques such as the ones we have proposed in our earlier works. As for efficiency and scalability, the processing of the log can be replaced by an incremental approach, as presented in the previous section.

Our long-term goal is to provide OLAP users and administrators with a platform for computing various types of recommendations. This platform will integrate the present framework with our earlier work (Giacometti et al., 2008; Giacometti et al., 2009), and should also not be limited to discovery-driven analysis. It should include content-based techniques (Chatzopoulou et al., 2009) as well as context-aware methods combined with user profiles (Jerbi et al., 2009; Bellatreche et al., 2005; Golfarelli et al., 2009) to compute personalized recommendations, i.e., w.r.t. the user, in a multiple-user scenario. We are working in that direction.

In addition to this, we will conduct experimentations on real data sets with feedback from users. This will allow not only to improve the overall quality of the recommended queries but also to determine to which context a particular approach for computing recommendations is adapted. To this end we are currently working with IRSA (a French social security health examination centre) to analyze over 500.000 health care examination questionnaires.

REFERENCES

Abiteboul, S., Hull, R., & Vianu, V., (1995). Foundations of Databases. Addison-Wesley.

Adomavicius, G., & Tuzhilin, A. (2005). Toward the next generation of recommender systems: A survey of the state-of-the-art and possible extensions. *IEEE Trans. Knowl. Data Eng.*, vol.17(6), pp. 734–749.

Bellatreche, L., Giacometti, A., Marcel, P., Mouloudi, H., & Laurent., D. (2005). A personalization framework for OLAP queries. In *Proceedings of the 8th ACM International Workshop on Data Warehousing and OLAP (DOLAP 2005)*, pp 9–18, ACM.

Cariou, V., Cubillé, J., Derquenne, C., Goutier, S., Guisnel, F., & Klajnmic, H. (2007). Builtin indicators to automatically detect interesting cells in a cube. In *Proceedings of the 9th International Conference on Data Warehousing and Knowledge Discovery (DaWaK 2007)*, pp 123–134, Springer.

Cariou, V., Cubillé, J., Derquenne, C., Goutier, S., Guisnel, F., & Klajnmic, H. (2008). Builtin indicators to discover interesting drill paths in a cube. In *Proceedings of the 10th International Conference on Data Warehousing and Knowledge Discovery (DaWaK 2008)*, pp 33–44, Springer.

Chatzopoulou, G., Eirinaki, M., & Polyzotis, N. (2009). Query recommendations for interactive database exploration. In *Proceedings of the 21st International Conference on Scientific and Statistical Database Management (SSDBM 2009)*, pp 3–18, IEEE Computer Society.

Downey, D., Dumais, S.T., Liebling, D.J., & Horvitz, E. (2008). Understanding the relationship between searchers' queries and information goals. In *Proceedings of the* ACM 17th *Conference on Information and Knowledge Management (CIKM 2008)*, pp 449–458, ACM.

Giacometti, A., Marcel, P., & Negre, E. (2008). A framework for recommending OLAP queries. In *Proceedings of the 11th ACM International Workshop on Data Warehousing and OLAP (DOLAP 2008)*, pp 73–80, ACM.

Giacometti, A., Marcel, P., & Negre, E. (2009a). Recommending multidimensional queries. In *Proceedings of the 11th International Conference on Data Warehousing and Knowledge Discovery (DaWaK 2009)*, Springer.

Giacometti, A., Marcel, P., & Negre, E. (2009b). Query recommendation for OLAP discovery driven analysis. In *Proceedings of the 12th ACM International Workshop on Data Warehousing and OLAP (DOLAP 2009)*, pp 81–88, ACM.

Golfarelli, M., & Rizzi, S. (2009). Expressing OLAP preferences. In *Proceedings of the 22th International Conference on Scientific and Statistical Database Management (SSDBM 2009)*, pp 83–91, IEEE Computer Society.

Gray, J., Chaudhuri, S., Bosworth, A., Layman, A., Reichart, D., Venkatrao, M., Pellow, F., & Pirahesh, H. (1997). Data cube: A relational aggregation operator generalizing group-by, cross-tab, and sub totals. *Data Min. Knowl. Discov.*, vol.1(1), pp 29–53.

Jerbi, H., Ravat, F., Teste, O., & Zurfluh, G. (2009). Preference-based recommendations for olap analysis. In *Proceedings of the 11th International Conference on Data Warehousing and Knowledge Discovery (DaWaK 2009)*, Springer.

Khoussainova, N., Balazinska, M., Gatterbauer, W., Kwon, Y., & Suciu, D. (2009). A case for a collaborative query management system. In *Proceedings of 4th biennial Conference on Innovative Data Systems Research (CIDR 2009)*, ACM.

Lakshmanan, L., Pei J., & Zhao, Y. (2003). QC-Trees: An efficient summary structure for semantic OLAP. In *Proceedings of the 2003 ACM International Conference on Management Of Data (SIGMOD 2003)*, pp 64–75, ACM.

Microsoft Corporation. (2008). Multidimensional expressions (MDX) reference. Available at http://msdn.microsoft.com/en-us/library/ms145506.aspx.

Ordonez, C., & Chen, Z. (2009). Evaluating statistical tests on OLAP cubes to compare degree of disease. In *IEEE Transactions on Information Technology in Biomedecine*, vol.13(5), pp 756–765.

Parikh, N., & Sundaresan, N. (2008). Inferring semantic query relations from collective user behavior. In *Proceedings of the* ACM 17th Conference on Information and Knowledge Management (CIKM 2008), pp 349–358, ACM.

Pentaho Corporation. (2009). Mondrian open source OLAP engine. Available at http://mondrian.pentaho.org/.

Sapia, C. (1999). On modeling and predicting query behaviour in OLAP systems. In *Proceedings of the International Workshop on Design and Management of Data Warehouses* (*DMDW 1999*), pp 2.1–2.10.

Sapia, C. (2000). Promise: Predicting query behavior to enable predictive caching strategies for OLAP systems. In *Proceedings of the International Conference on Data Warehousing and Knowledge Discovery (DaWaK 2000)*, pp 224–233, Springer.

Sarawagi, S. (1999). Explaining differences in multidimensional aggregates. In *Proceedings* of the 25th International Conference on Very Large Data Bases (VLDB 1999), pp 42–53.

Sarawagi, S. (2009). I3: Intelligent, interactive inspection of cubes. *Available at http://www.cse.iitb.ac.in/~sunita/icube/*.

Sarawagi, S., Agrawal, R., & Megiddo, N. (1998). Discovery-driven exploration of OLAP data cubes. In *Proceedings of the 6th International Conference on Extending Database Technology (EDBT 1998)*, pp 168–182, Springer.

Sathe, G., & Sarawagi, S. (2001). Intelligent rollups in multidimensional OLAP data. In *Proceedings of the 27th International Conference on Very Large Data Bases (VLDB 2001)*, pp 531–540.

Spiliopoulou, M., Srivastava, J., Kohavi, R., & Masand, B.M. (2000). web mining for ecommerce. *SIGKDD Explorations*, vol. 2(2), pp106–107. Stefanidis, K, Drosou, M. & Pitoura, E. (2009). «You may also like » results in relational databases. In *Proceedings of the 3rd International Workshop on Personalized Access, Profile Management and Context Awareness in Databases* (PersDB 2009), pp 37–42.